

# INVESTING IN CAMBODIA


#### **CHANTHOL SUN**

Senior Minister, Minister of Commerce Vice Chairman Council for the Development of Cambodia



### **CAMBODIA AT A GLANCE**







#### Stable macroeconomic environment

GDP growth: average **7.6%** per annum the last **10 years** (2005–2014 periods)

GDP per capita

\$1,220

(2015: Projection by MEF)

Inflation rate 1.0% (2015–H1, period average)

Exchange rate
US\$ 1 = Riel 4,049

(2015–H1, period average of )

B2 RATING

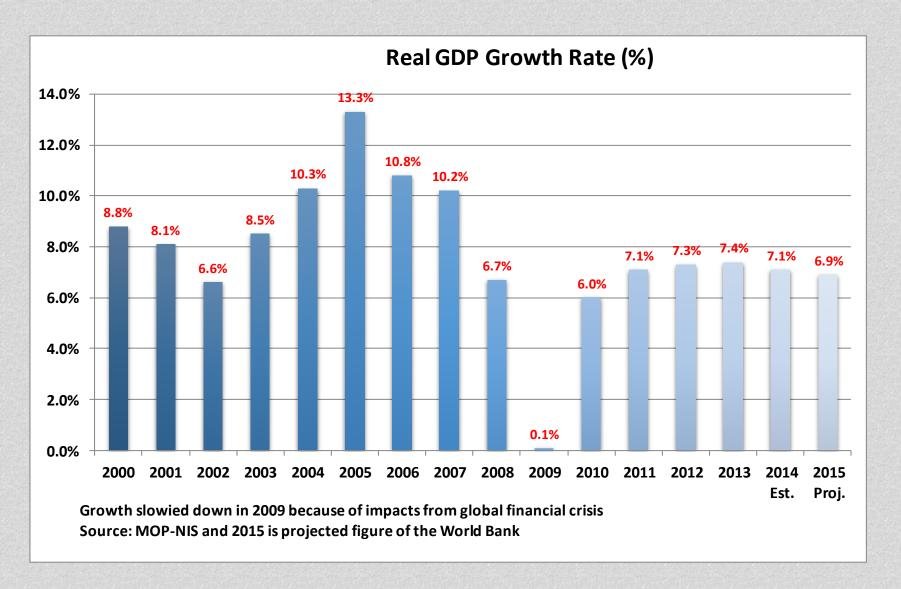
### **REASONS TO INVEST IN CAMBODIA**

- Macroeconomic Stability
- Pro-business Government
- Competitive Investment Incentives
- One-Stop Service Investment Promotion Agency
- Preferential Access to Regional & World Markets
- Investment Protection
- Efficient Infrastructure and Strategic Location
- Sound Financial Sector
- Abundant Resources, Labor, Land

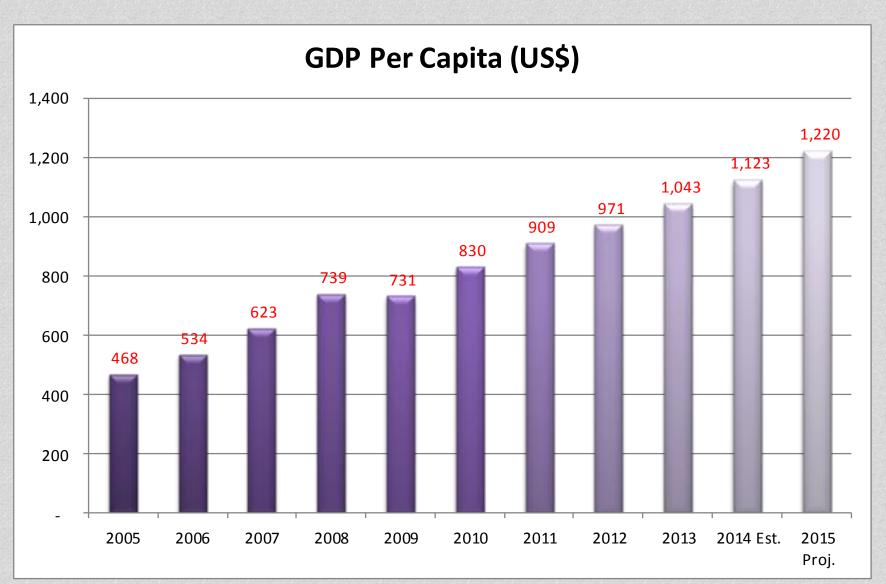
### MACROECONOMIC STABILITY

- GDP growth averaged 7.6% per annum the last 10 years (2005 2014)
- Projected GDP growth for 2015 is 6.9% (World Bank)
- Stable exchange rate
- Low inflation (3.9% in 2014 and 1% in the first half of 2015)
- Debt to GDP ratio 32.8% (at the end of 2013)
- Low budget deficit
- International reserves increased to US\$ 3.6 billion (2013) and rose to US\$ 4.4 billion (2014) – nearly 4 months of prospective imports
- International reserves reached US\$ 4.7 billion in first half of 2015
- It took 12 years to increase international reserves from US\$ 100 million to US\$ 1 billion (1994–2006) but it just took 2 years to increase from US\$ 2 billion to US\$ 3 billion (2006–2008)

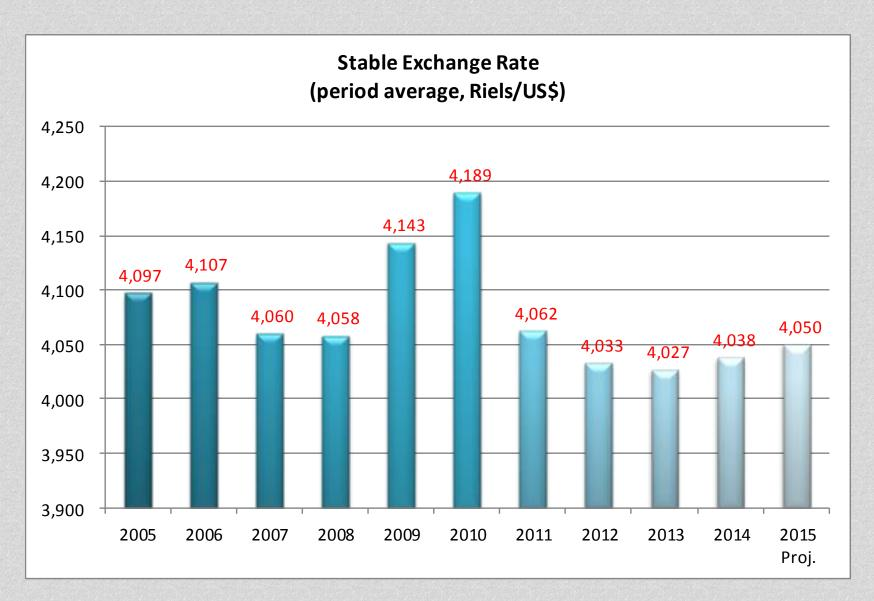
### **GROSS DOMESTIC PRODUCT (GDP)**



### **GDP PER CAPITA GROWTH**

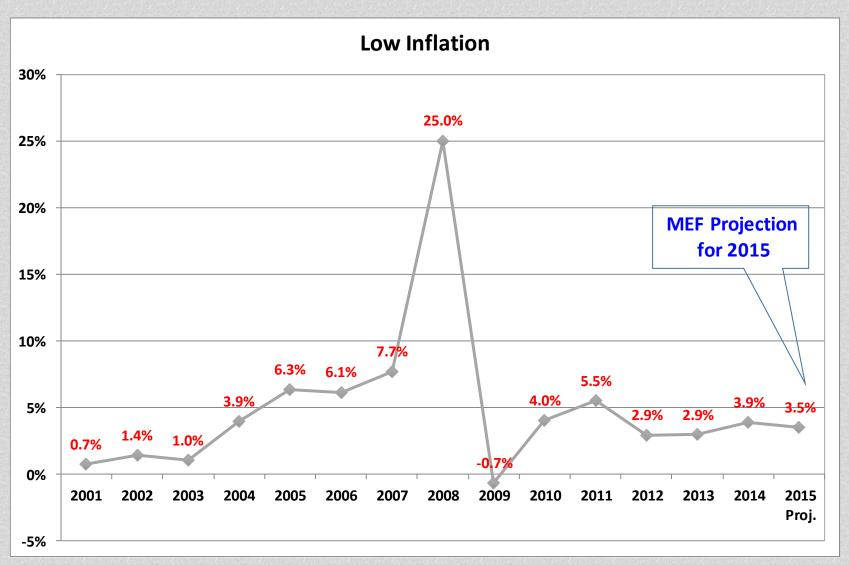


### **CURRENCY**



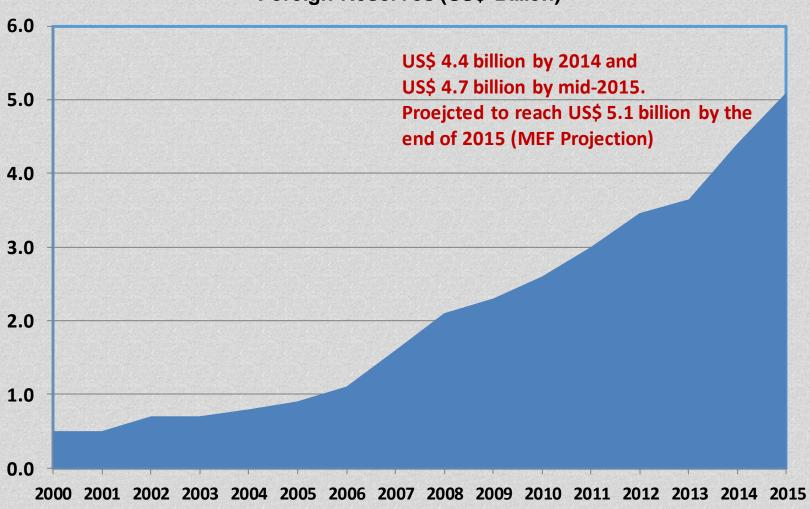
### **INFLATION**

(PERIOD AVERAGE)

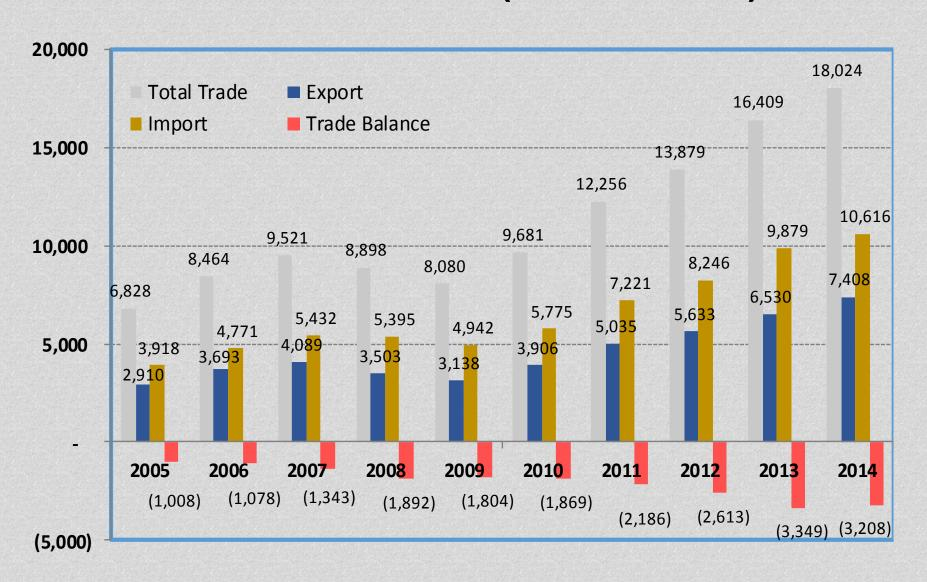


### **FOREIGN RESERVES**

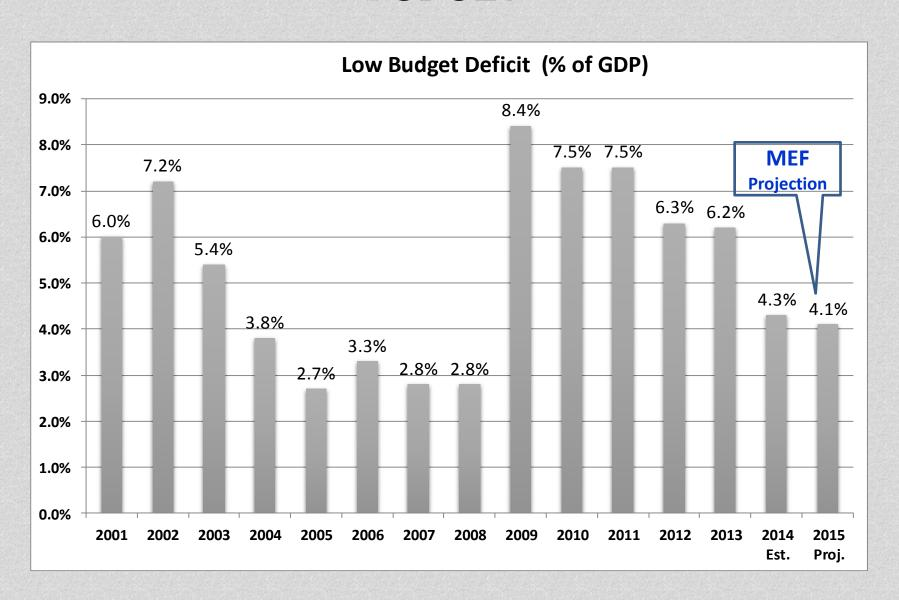
#### Foreign Reserves (US\$ Billion)



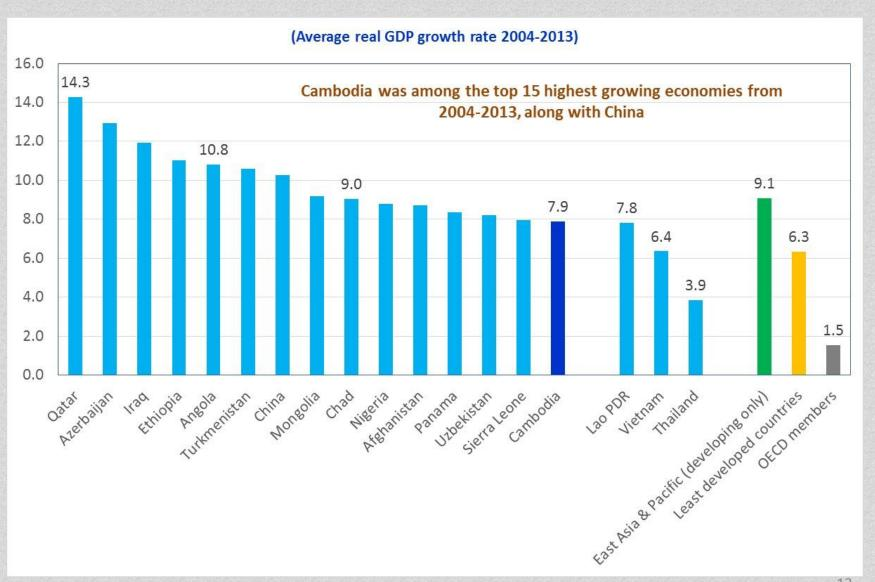
### TRADE VOLUME (US\$ MILLION)



### **BUDGET**



### REMARKABLE ACHIEVEMENTS



13

### **PRO-BUSINESS GOVERNMENT**

Government and Private Sector Working Groups
Government and Private Sector Forum
Private sector is an engine of economic growth
Easy access to relevant government officials

### **GOVERNMENT PRIVATE SECTOR FORUM**

#	Country	Total Score	#	Country	<b>Total Score</b>
1	Cambodia	94.50	14	Chad	58.50
2	Vietnam	91.75	15	Tonga	58.25
3	Romania	89.25	16	Vanuatu	57.75
4	Laos	88.75	17	Aceh	55.50
5	Albania	88.63	18	Timor Leste	50.20
6	Uganda	81.25	19	South Sudan	39.50
7	Liberia	78.00	20	CAR	38.75
8	Bangladesh	75.00	21	North Sudan	37.75
9	Ghana	72.00	22	Nepal	37.25
10	Pakistan	65.50	23	Cameroun	34.75
11	Zambia	64.75	24	Ethiopia	31.25
12	Belarus	64.25			
13	Sierra Leone	60.50			

World Bank Group: Support of structured public - private dialogue for private and financial sector development, 4/2009

### **COMPETITIVE INVESTMENT INCENTIVES**

- Corporate tax 20%
- Tax holiday up to 9 Years
- Full import and export duty exemption (QIP Projects)
- No discrimination, no nationalization
- No local participation requirement
- No price control on any products or services
- No foreign exchange control
- No restriction on capital repatriation: free repatriation of profits & free remittance of royalty, interest, loan repayment, dividend, investment capital, etc.
- No trade restrictions
- Long-term land lease

### **ONE-STOP SERVICE - CDC/CIB**

Information and application
Evaluation and approval
Customs duty and tax exemption
Visa and work permit
Company registration
Investor after-care

### **ACCESS TO WORLD MARKETS**

Access to the U.S. market - 1996

Access to the E.U. market - 1996

Member of the Association of South-East Asian Nations (ASEAN) - 1999

Member of the World Customs Organization (WCO) - 2001

Member of the World Trade Organization (WTO) - 2004

Member of various regional trade agreements

### MFN/GSP MARKET ACCESS

- Australia
- Austria
- Belarus
- Belgium
- Bulgaria
- Canada
- China
- Czech Republic
- Denmark
- Finland

- France
- Germany
- Hungary
- Ireland
- Italy
- Korea
- Luxemburg
- Japan
- Netherlands
- New Zealand
- Norway

- Poland
- Portugal
- ROK
- RussianFederation
- Slovakia
- Spain
- Sweden
- Switzerland
- 。 UK
- USA

### **INVESTMENT PROTECTION AGREEMENTS**

- Australia
- China P.R
- Croatia
- Cuba
- Czech Republic
- DPR of Korea
- Germany
- France
- Indonesia
- Japan
- Kuwait

- Lao PDR
- Malaysia
- Netherlands
- OPEC
- OPIC
- Pakistan
- Philippines
- ROK
- Singapore
- Switzerland
- Thailand
- Vietnam

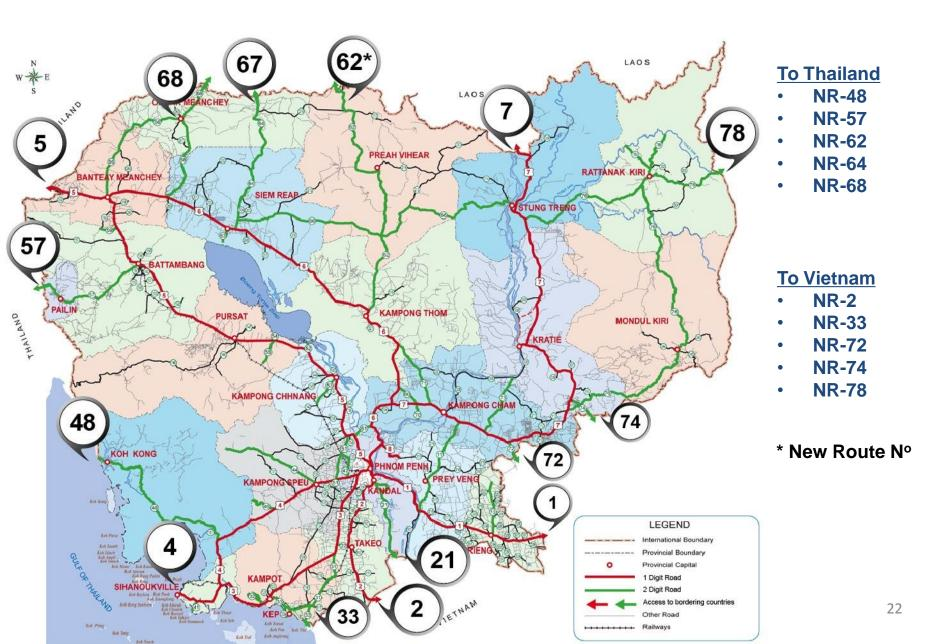
#### In process:

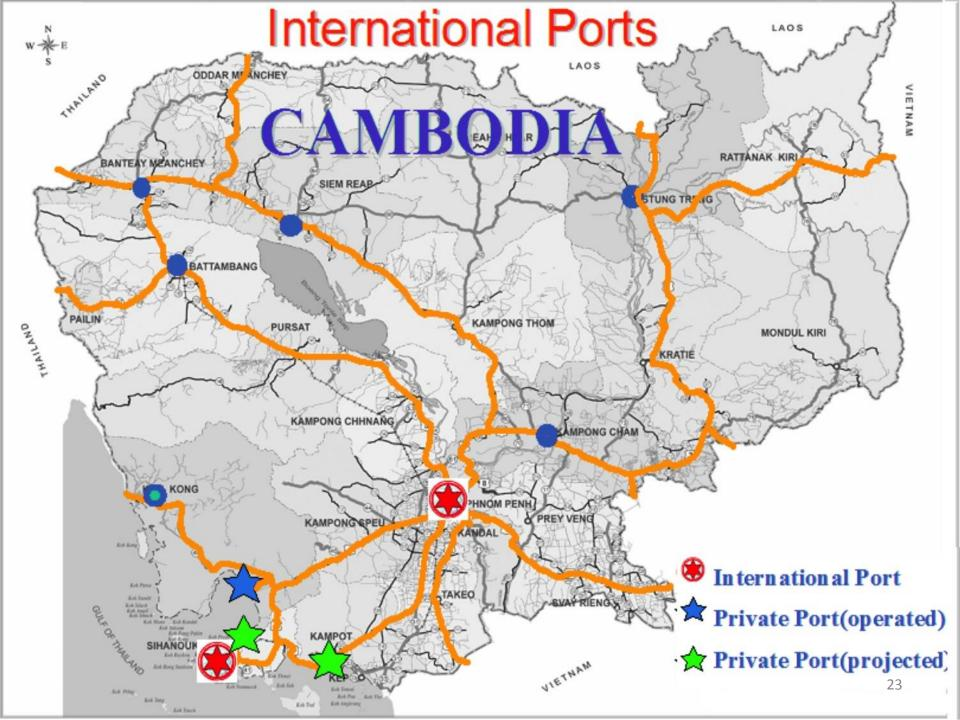
- Algeria
- Bulgaria
- Egypt
- Lybya
- Myanmar
- Qatar
- Russia
- Ukraine
- UK
- USA
- Hungary
- Malta

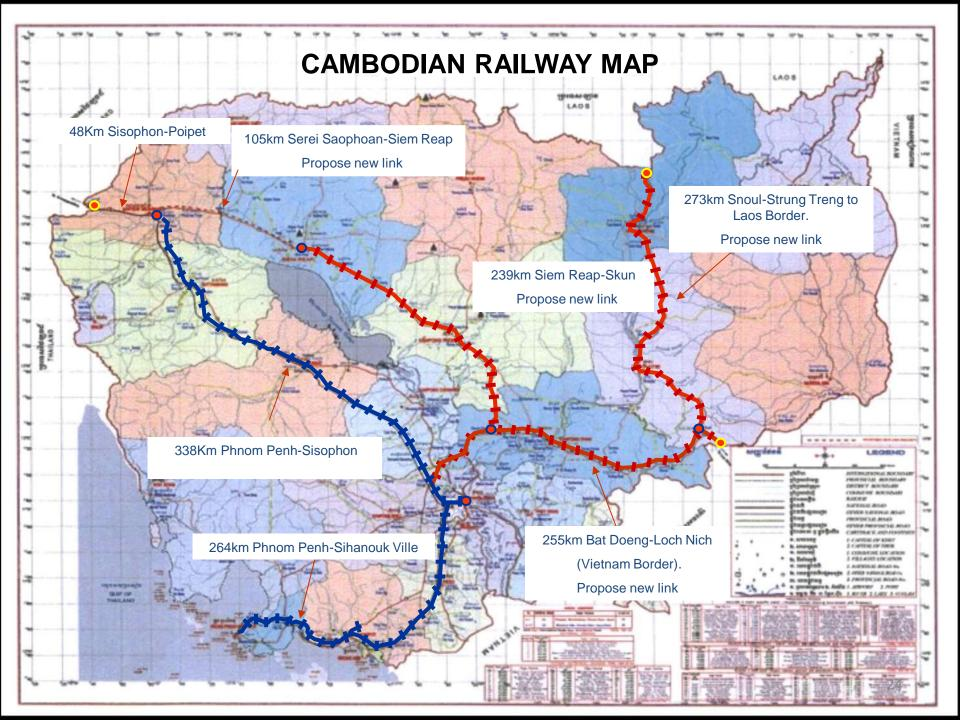
### **INFRASTRUCTURE & LOCATION**

- Completed ASEAN highway linking Thailand, Cambodia, Vietnam
- Completed ASEAN highway linking Cambodia, Lao PDR, China
- Finished upgrading national road network
- Rehabilitating National Railways as part of Singapore Kunming rail link
- Upgraded Sihanoukville Port (new general cargo terminal)
- Upgraded Phnom Penh Port / new container port
- Upgraded Phnom Penh, Siem Reap, and Sihanoukville Airports
- Finalized installing fiber optic cable across the country
- Construction of new power plants

### **ACCESS TO BORDER CROSSINGS**



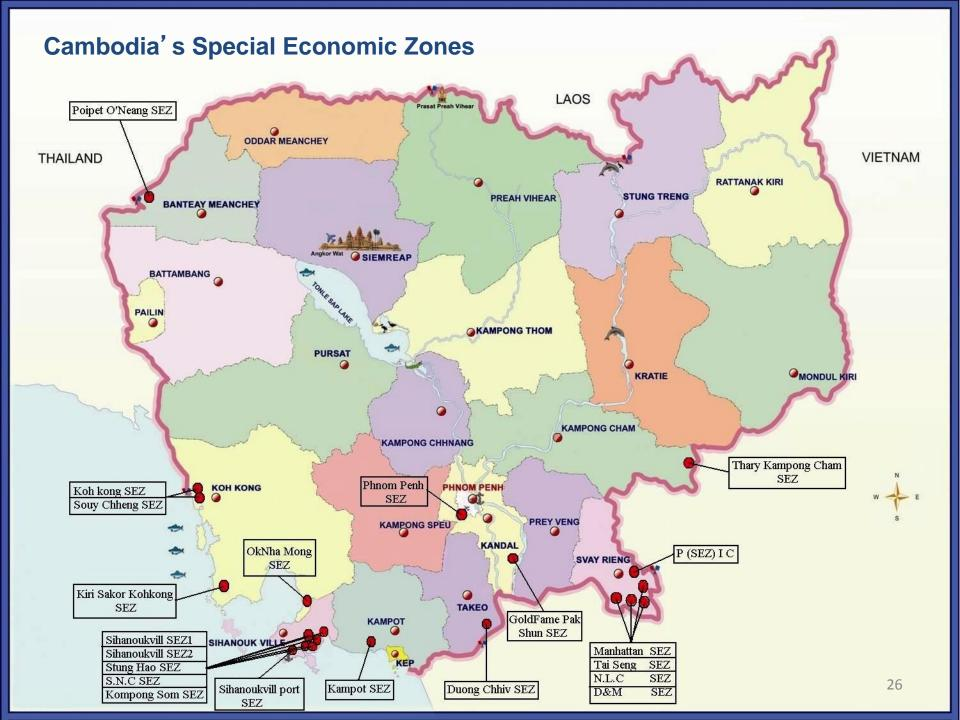


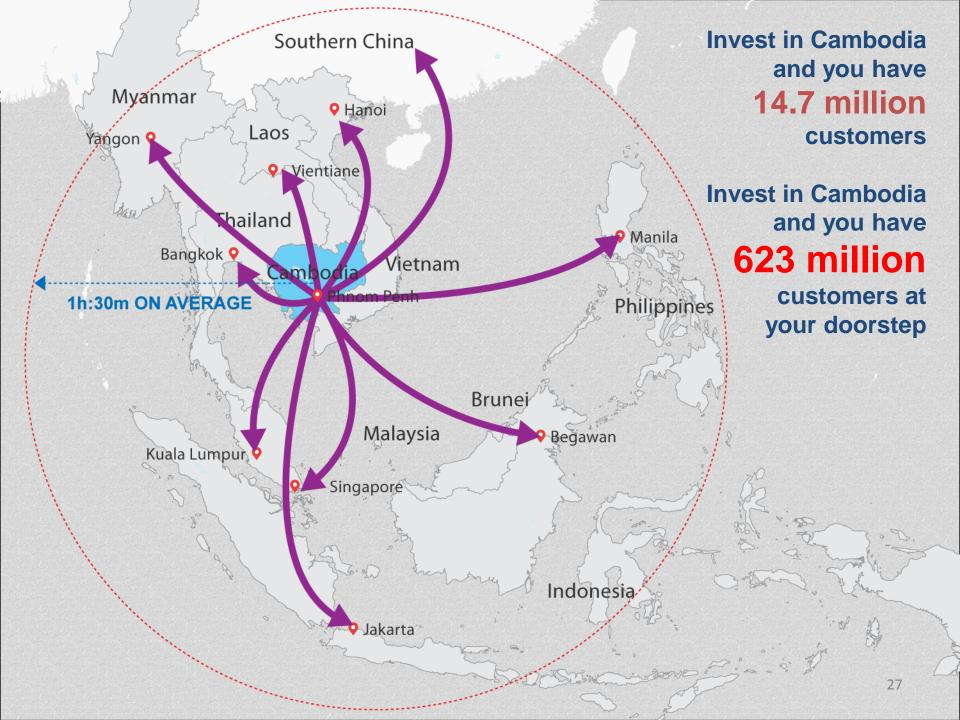


### SPECIAL ECONOMIC ZONES

- 34 SEZs have been approved
- 11 SEZs are in operation
- 23 SEZs are being built
- Single Window for Import/Export Procedures
- Good Infrastructure



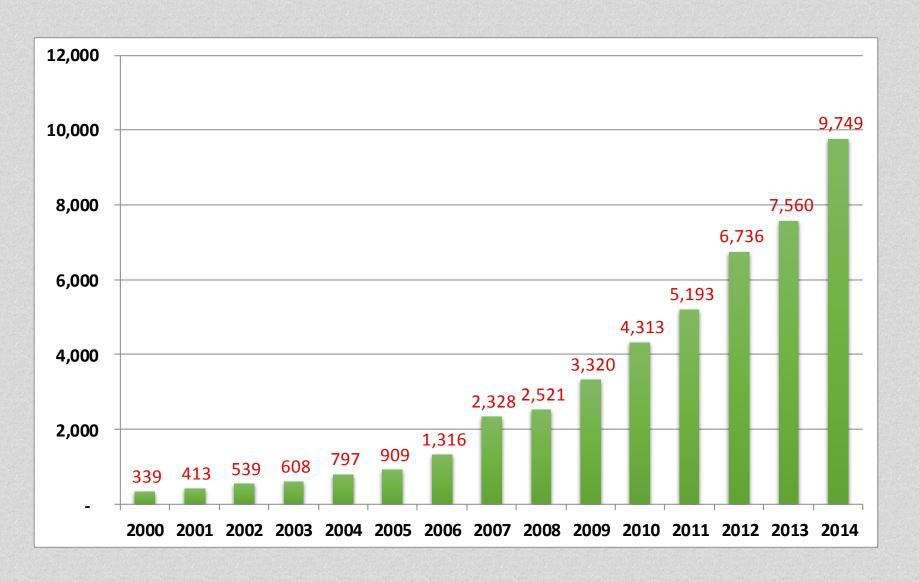




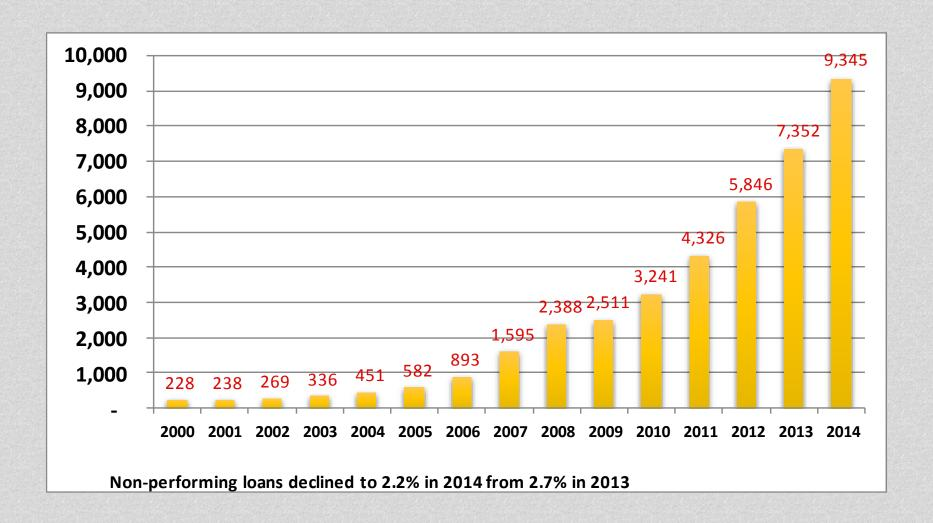
### SOUND FINANCIAL SECTOR

- 36 commercial banks (by the end of 2014)
  - a) 11 Foreign Branch Banks
  - b) 13 Locally Incorporated
  - c) 12 Subsidiary Banks
- 11 specialized banks (including the Rural Development Bank)
- 40 licensed-micro-finance institutions
   (7 deposit-taking micro finance institutions)
- 33 registered-micro finance operators
- 6 Non-life insurance companies
- 2 life insurance companies
- 1 re-insurance company
- Capital market laws
- Financial leasing law
- Low NPL rate: 2.2% (2014) down from 2.7% in 2013
- Strong banking supervision prudent reserve requirement level

### **BANK DEPOSITS (US\$ MILLION)**



### **CREDIT TO PRIVATE SECTOR (US\$ MILLION)**



### STOCK EXCHANGE IN CAMBODIA

Officially launched on July 11, 2011

First trading on April 18, 2012

Joint venture between Cambodian and Korean exchanges

7 Underwriters registered

2 Dealers

4 Brokers

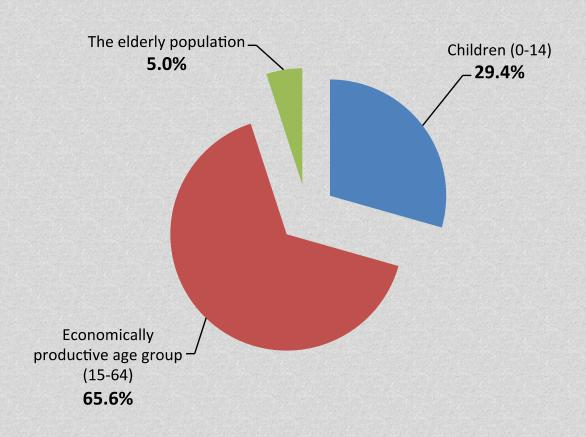
2 Investment advisories

### ABUNDANT RESOURCES, LABOR, LAND

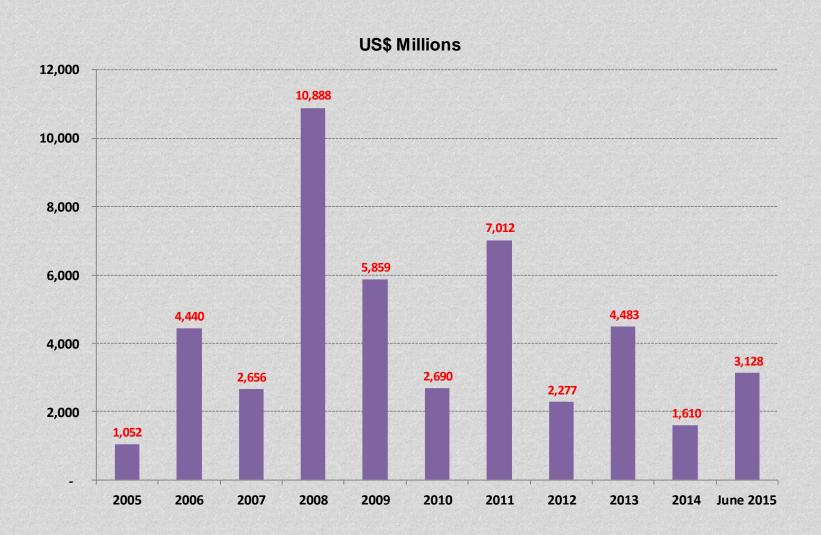
- Oil and gas
- Minerals (bauxite, carbonate rocks, natural gas, gold, iron, manganese, petroleum, phosphate, rock, salt, silica...)
- Great lake (Tonle Sap)
- Beaches (more than 400km)
- Monuments / Heritage Sites
- Abundant land
- Low labor cost & dynamic, young workforce

### **POPULATION**

### Percentage of population by age group 2013



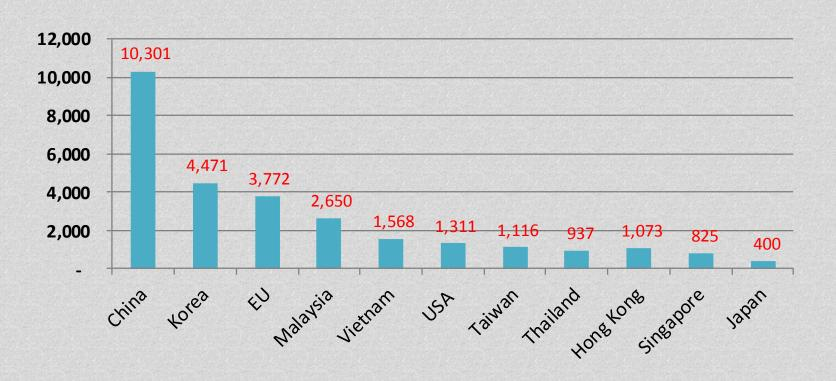
### **INVESTMENT TRENDS**



### APPROVED INVESTMENT BY COUNTRY

1994 - June 2015

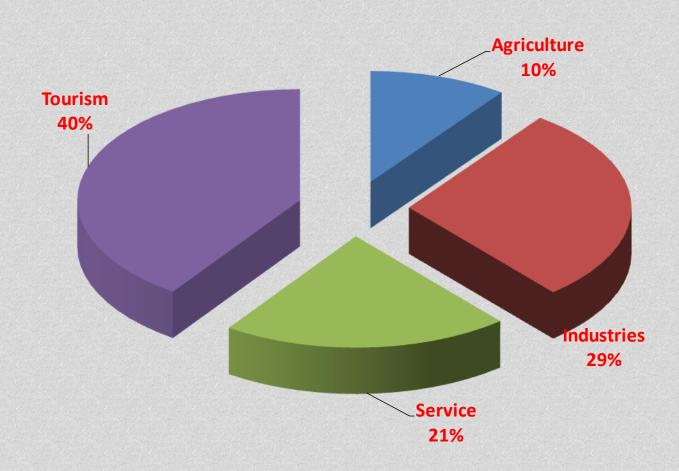
#### **US\$ Million**



### **APPROVED INVESTMENT BY SECTOR**

1994 - June 2015

#### **Approved Investment by Sector**



### **INVESTMENT OPPORTUNITIES**

- Agriculture and agro—industry
- Labor intensive industries
- Processing industry
- Tourism sector
- Transportation and logistic
- ICT
- Energy
- Oil, gas and mining
- Human resource development & education

### **REASONS TO INVEST IN CAMBODIA**

- Macroeconomic stability
- Pro-business government
- Competitive investment incentives
- One-stop service investment promotion agency
- Preferential access to regional & world markets
- Investment protection
- Efficient infrastructure and strategic location
- Sound financial sector
- Abundant resources, labor, land

## COUNCIL FOR THE DEVELOPMENT OF CAMBODIA

www.cambodiainvestment.gov.kh

H.E Keat Chhon sambathken@yahoo.com

H.E Chanthol Sun <a href="mailto:chantholsun@yahoo.com">chantholsun@yahoo.com</a>

H.E Sok Chenda sokchenda@online.com.kh

H.E Chea Vuthy <a href="mailto:cheavuthy@online.com.kh">cheavuthy@online.com.kh</a>

H.E Heng Soknang <a href="mailto:hsoknang@yahoo.com">hsoknang@yahoo.com</a>

Cambodian Investment Board: cdc.cib@online.com.kh